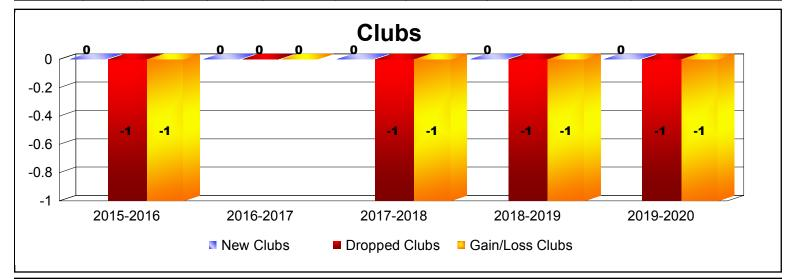
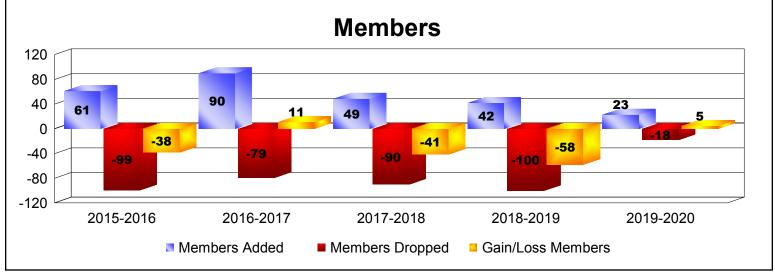
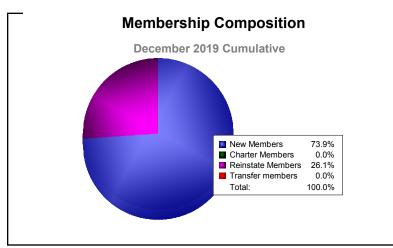
District 40 S

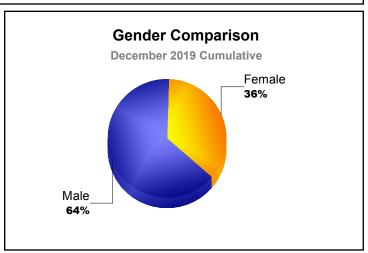
As of December 2019 Cumulative

Year	New Clubs	Dropped Clubs	Gain/ Loss Clubs	New Members	Charter Members	Reinstate Members	Transfer Members	Total Member Added	Total Members Dropped	Gain/ Loss Members
2015-2016	0	-1	-1	54	0	3	4	61	-99	-38
2016-2017	0	0	0	80	0	5	5	90	-79	11
2017-2018	0	-1	-1	45	1	0	3	49	-90	-41
2018-2019	0	-1	-1	35	1	3	3	42	-100	-58
2019-2020	0	-1	-1	17	0	6	0	23	-18	5
Average	0	-1	-1	46	0	3	3	53	-77	-24









MBR0065 Page 1 of 1 1/6/2020 4:35:42AM